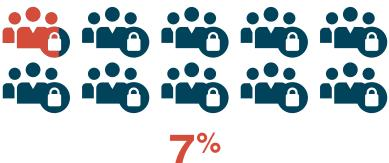


6 DOL Did Not Accurately Document Employee Duty Locations in Its HRWorks Database

FIGURE 1: PIV STATUS AFTER SEPARATION

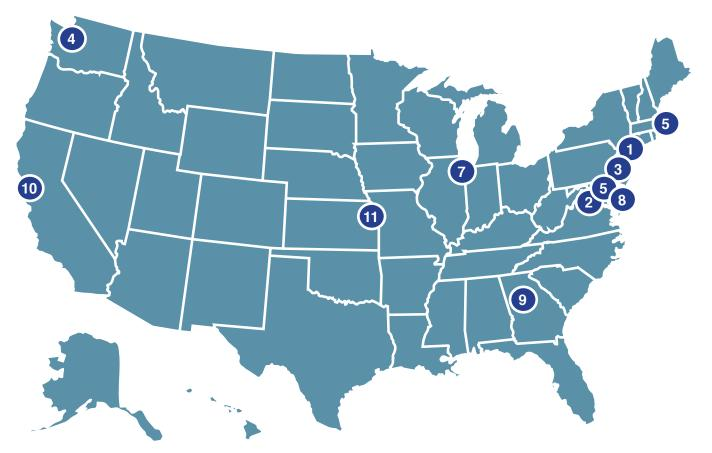


Still Active (74 of 1,122)

TABLE 1: SEPARATED EMPLOYEES WITH ACTIVE PIV STATUS

Days Separated As of December 27, 2018	Number of Individuals With Active PIV Status
Separated 60 days or less	23
Separated 61-120 days	19
Separated 121-300 days	19
Separated longer than 300 days	13

FIGURE 2: 11 SAMPLED FACILITIES



- 201 Varick St, New York, NY
 Crystal Gateway North, Arlington, VA
 Curtis Center, Philadelphia, PA
 Fifth and Yesler Building, Seattle, WA
 Frances Perkins Building, Washington, DC
- 6 JFK Federal Building, Boston, MA

- 7 John C. Kluczynski Federal Building, Chicago, IL
- 8 Postal Square Building, Washington, DC
- 9 Sam Nunn Federal Center, Atlanta, GA
- 10 San Francisco Federal Building, San Francisco, CA
- 11 Two Pershing Square, Kansas City, MO

TABLE 2: OEP LOCKDOWN EMERGENCY RESPONSE VARIATIONS

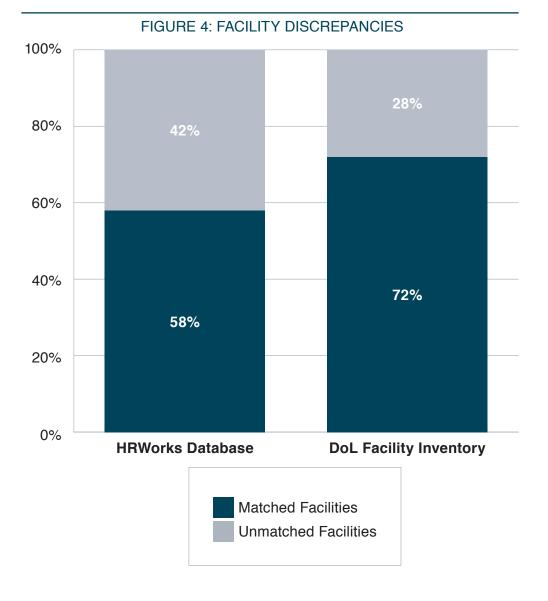
Facility	Location	DOL Employees	Response Title	Response Procedures
201 Varick St	New York, NY	309	Lockdown	Close and lock all hall doors, turn off lights, move people out of sight of hall doors, silence mobile devices.
Crystal Gateway North	Arlington, VA	205	Not identified	No Procedures
Curtis Center	Philadelphia, PA	375	Secure-In- Place	Managers/supervisors close and lock doors, disable motion activated locks, advise employees to remain in the suite.
Fifth and Yesler	Seattle, WA	219	Shelter-In- Place (SIP) Posture III	All employees must SIP at current location and remain there for further instructions.
Frances Perkins	Washington, DC	3,080	SIP Posture III	Take cover where are. Immediately barricade in office or work area, lock all doors, silence all phones/alarms, seek cover.
JFK Federal	Boston, MA	363	Not Identified	No Procedures
John C. Kluczynski Federal	Chicago, IL	530	Not Identified	No Procedures
Postal Square	Washington, DC	1,525	Not Identified	No Procedures
Sam Nunn Federal	Atlanta, GA	471	Level III Lockdown SIP	Stay at workstation/office; remain calm; and hold until the all-clear is given.
San Francisco Federal	San Francisco, CA	490	SIP Posture III	All employees must SIP at current location and remain there for further instructions.
Two Pershing Square	Kansas City, MO	215	Not Identified	No Procedures

FIGURE 3: INACCURATE EMPLOYEE DUTY LOCATIONS DATA COLLECTION





Derived from HR Works Database (272 of 643) Derived from DOL Facility Inventory (147 of 521)



Facility	Location	DOL Emp	Evacuation	Shelter-In- Place (SIP) A	SIP B	SIP C	Relocation	Active Shooter
201 Varick Street	New York City, NY	309	Evacuation: Leave building, go to agency assembly location.	SIP: Remain at normal work location.	Not Identified	Not Identified	Relocation: Move from one side of the building to the other.	Run Hide Fight Employs Lockdown
Crystal Gateway North	Arlington, VA	205	Evacuation: Evacuate building, relocate to designated assembly area.	SIP Posture I: SIP at individual workstations	SIP Posture II: Promptly relocated to nearest designated SIP	Not Identified	Employs SIP Posture II	Evacuate Hide Out Take Action
Curtis Center	Philadelphia, PA	375	Evacuation: Proceed to safest fire tower, exit, proceed to assigned assembly area.	SIP: Immediately go to agency's designated shelter area	Not Identified	Not Identified	Employs SIP	Run Hide Fight Employs Secure-In Place
Fifth & Yesler	Seattle, WA	219	Evacuation: Building management will announce floor evacuations and relocations	SIP Posture I - Remain at individual workstations.	SIP Posture II - All exterior automatically close; employees close manually opened windows.	SIP Posture III - SIP at current location and remain for further instructions.	Relocation: Building management will announce floor evacuations and relocations	Run Hide Fight Employs SIP Posture III
Francis Perkins	Washington, DC	3,080	Evacuation: Leave building, go to predesignated external assembly area.	SIP Posture I: Return to or remain at work area. Continue working, moving through building, egress to/from building may be restricted.	SIP Posture II: Move to designated SIP. Close, do not lock office door, proceed to designated SIP.	SIP Posture III: Take cover where are. Barricade in office, lock all doors, silence all phones/alarms, seek cover.	Employs SIP Posture II	Run Hide Fight Employs SIP Posture III
JFK	Boston, MA	363	Evacuation: Proceed to nearest stairwell, leave building; proceed to assembly point	Ready Shelter: Remain in office at normal work location.	Deep Shelter: Move to a safe room, without windows.	Not Identified	Relocation: Move away from a problem inside or outside the building	Notify FPS, move to safe location. Employs Ready Shelter; Close, lock doors, turn off lights, move out of sight, move to safety when directed Employs Deep Shelter
John C. Kluczynski	Chicago, IL	530	Evacuation: Walk to nearest exit stairwell, proceed down to safe area, wait calmly at assigned assembly area.	SIP situations assessed on case by case basis to determine applicable action	Not Identified	Not Identified	Employs Evacuation	Not Identified
Postal Square	Washington, DC	1,525	Evacuation: Leave building using nearest safe exit or stairwell. Report to designated assembly area.	area	SIP Posture II: Relocate to designated shelter area in building; turn off fans, shut office doors	Not Identified	Employs SIP Posture II	Run Hide Fight
Sam Nunn	Atlanta, GA	471	Evacuation: Leave building, go to designated evacuation sites.	Level I Severe Weather SIP: Stop, move to interior spaces away from windows and doors; hold on until all-clear given.	Level II Earthquake SIP: Drop to the ground; Take cover under a sturdy desk or table; hold on until all-clear given	Level III Lockdown SIP: Stay at office; Remain calm; hold until all- clear given.	Not Identified	Evacuate (Run) Hide Out (Hide) Take Actions (Fight)
San Francisco	San Francisco, CA	490	Evacuation: Building management will announce floor evacuations and relocations	SIP Posture I - Remain at individual workstations.	SIP Posture II - All exterior automatically close; employees close manually opened windows.	SIP Posture III - SIP at current location and remain for further instructions.	Employs Evacuation	Run Hide Fight Employs SIP Posture III
Two Pershing Square	Kansas City, MO	215	Evacuation: Use stairwells, proceed to designated assembly area.	Not Identified	Not Identified	Not Identified	Not Identified	Run Hide Fight

TABLE 3: THREE ORIGINAL FACILITIES SELECTED

Name	Number of Employees	Facility Type
Frances Perkins Building (DC)	3,080	Federal Facility
Sam Nunn Federal Complex (GA)	471	Federal Facility
201 Varick Street (NY)	309	Federal Facility
	3,860	

TABLE 4: EIGHT ADDITIONAL FACILITIES SELECTED

Name	Number of Employees	Facility Type
Postal Square (DC)	1,525	Federal Facility
Kluzcynski Federal Building (IL)	530	Federal Facility
NFB San Francisco (CA)	490	Federal Facility
Curtis Center (PA)	375	Non-Federal Facility
JFK Federal Building (MA)	363	Federal Facility
Yesler Building (WA)	219	Non-Federal Facility
Two Pershing Square (MO)	215	Non-Federal Facility
MSHA Arlington-Crystal City (VA)	205	Non-Federal Facility
	3,922	